After seasonal adjustment,

an increase in sold industrial production in April 2022

amounted to 15.6% per year



## Index numbers of sold production of industry in April 2022<sup>a)</sup>

20.05.2022



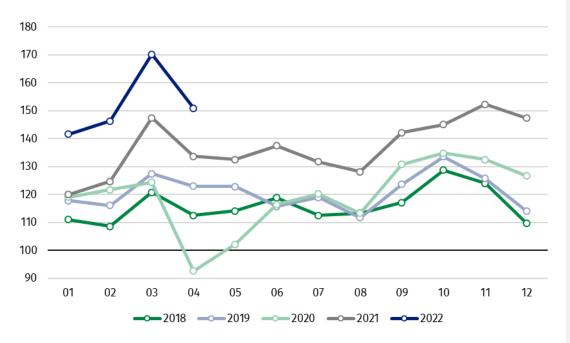
13.0%

Increase in sold production of industry as compared to April 2021

In April 2022, sold production of industry was by 13.0% higher than in April 2021, when an increase was recorded by 44.2% as compared to the previous year, whereas in comparison with March 2022, it decreased by 11.3%. In the period January-April of 2022, sold production of industry was by 15.1% higher than in the corresponding period of 2021, which saw an increase by 15.4%.

After eliminating the seasonal factors, in April 2022 sold production of industry reached the level higher by 15.6% than in the corresponding month of 2021 and by 0.4% lower as compared to March 2022.

Chart 1. Sold production of industry (average monthly level in 2015=100)



In April 2022, an increase of production, as compared to previous year, was recorded in most of the main industrial groupings. The highest growth was observed in production of energy – by 27.3%. The lower increase was observed in production of non-durable consumer goods – by 14.8%, capital goods – by 12.9% and intermediate goods – by 9.8%. A decrease was observed in the production of durable consumer goods – by 1.2%.

1

a) Reported data; comprise enterprises with 10 or more persons employed.

Table 1. Index numbers of sold production of industry (constant prices)

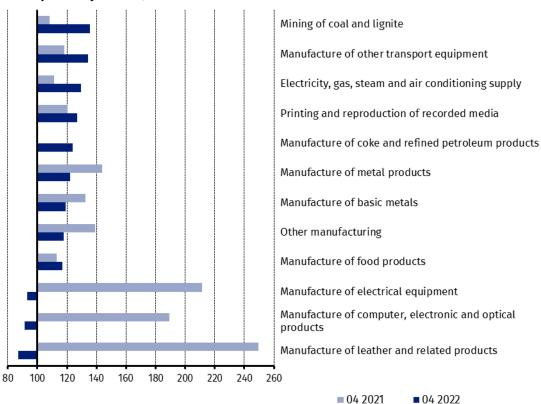
SPECIFICATION	04 2022			01-04 2022 <sup>a)</sup>
	03 2022=100	04 2021=100	monthly average of 2015=100	01-04 2021=100
INDUSTRY	88.7	113.0	151.0	115.1
Mining and quarrying	89.8	118.7	97.9	123.6
Manufacturing	91.2	111.7	153.3	112.8
Electricity, gas, steam and air conditioning supply	67.2	129.5	151.6	139.6
Water supply; sewerage waste management and remediation activities	98.2	106.9	151.7	108.4

a) Data including final information on production and prices in March and reported data – in April.

According to the preliminary data, in April 2022, as compared to April 2021, an increase in sold production (in constant prices) was reported in 30 (out of 34) industry divisions, among others, in mining of coal and lignite – by 35.7, in manufacture of coke and refined petroleum products – by 23.9%, manufacture of metal products – by 22.0%, manufacture of basic metals – by 19.1%, manufacture of food products – by 16.8%, manufacture of chemicals and chemical products – by 15.6%, manufacture of machinery and equipment – by 14.7%, manufacture of products of wood, cork, straw and wicker – by 14.2%.

A decrease in sold production of industry, as compared to April 2021, was recorded in 4 divisions, among others, in manufacture of computer, electronic and optical products – by 8.7%, manufacture of electrical equipment – by 6.7%.

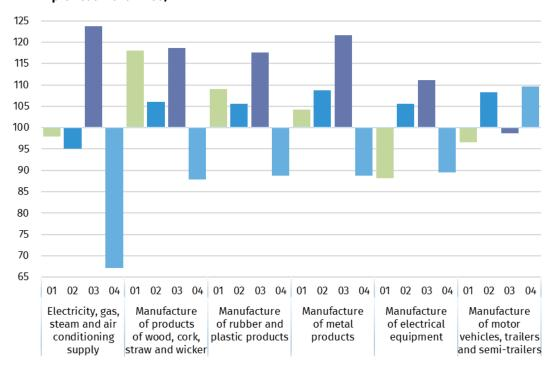
Chart 2. Index numbers of sold production of industry by selected NACE divisions (constant prices; previous year =100)



Share of production value of industry divisions, which saw an increase in comparison to April 2021, stood at 93.0%

As compared to March 2022, a decrease in sold production (in constant prices) in April 2022 was recorded in 32 industry divisions, among others, in electricity, gas, steam and air conditioning supply – by 32.8%, in repair and installation of machinery and equipment – by 19.4%, in manufacture of computer, electronic and optical products – by 16.0%, manufacture of chemicals and chemical products – by 13.6%, manufacture of products of wood, cork, straw and wicker – by 12.1%, manufacture of rubber and plastic products and manufacture of metal products – by 11.2% each, manufacture of machinery and equipment – by 11.0%. An increase in sold production of industry, as compared to March 2022, was recorded in 2 divisions, in manufacture of motor vehicles, trailers and semi-trailers – by 9.7% and manufacture of beverages – by 6.8%.

Chart 3. Index numbers of sold production of industry by selected NACE divisions (constant prices; previous month =100)



In case of quoting Statistics Poland data, please provide information: "Source of data: Statistics Poland", and in case of publishing calculations made on data published by Statistics Poland, please include the following disclaimer: "Own study based on figures from Statistics Poland"

Prepared by:

**Enterprises Department** 

Director Katarzyna Walkowska

Phone: (+48 22) 608 31 25

**Press Office** 

Phone: (+48 22) 608 38 04

e-mail: obslugaprasowa@stat.gov.pl

Issued by:

The Spokesperson for the President of Statistics Poland

Karolina Banaszek

Phone: (+48) 695 255 011

www.stat.gov.pl/en/

@StatPoland

@GlownyUrzadStatystyczny

gus\_stat

glownyurzadstatystycznygus

**in** glownyurzadstatystyczny

## **Related information**

Statistical Bulletin

Socio-economic situation of the country

## Data available in databases

Knowledge Database - Industrial Production

Macroeconomic Data Bank

Macroeconomic indicators

Local Data Bank

## Terms used in official statistics

Sold production of industry

Seasonally un-adjusted index of sold production of industry

Seasonally adjusted index of sold production of industry

Production of capital goods

Production of non-durable consumer goods

Production of durable consumer goods

Production of intermediate goods

Production of goods related to energy