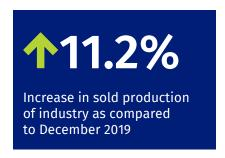


25.01.2021

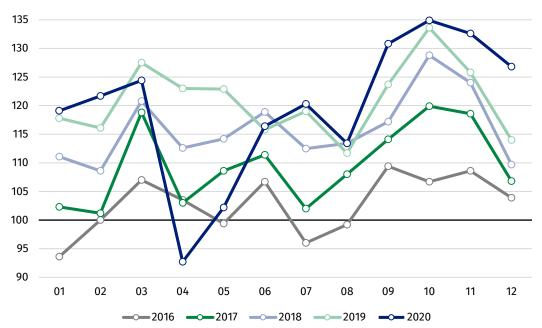
Index numbers of sold production of industry in December 2020^{a)}



In December 2020, sold production of industry was by 11.2% higher than in December 2019, when an increase was recorded by 3.8% as compared to the previous year, whereas in comparison with November 2020, it decreased by 4.4%. In the period January-December of 2020, sold production of industry was by 1.0% lower than in the corresponding period of 2019, which saw a growth by 4.0%.

After eliminating the seasonal factors, in December 2020 sold production of industry reached the level higher by 7.1% than in the corresponding month of 2019 and by 0.5% higher as compared to November 2020.

Chart 1. Sold production of industry (average monthly level in 2015=100)



In December 2020, as compared to the previous year, an increase of production was recorded in most of the main industrial groupings. The production of durable consumer goods increased by 30.2%, intermediate goods – by 17.3%, capital goods – by 9.8% and non-durable consumer goods – by 5.0%. A decrease was observed in the production of energy – by 2.7%.

After seasonal adjustment, an increase in sold industrial production in December 2020 amounted 7.1% per year

a) Reported data; comprise enterprises with 10 or more persons employed.

Table 1. Index numbers of sold production of industry (constant prices)

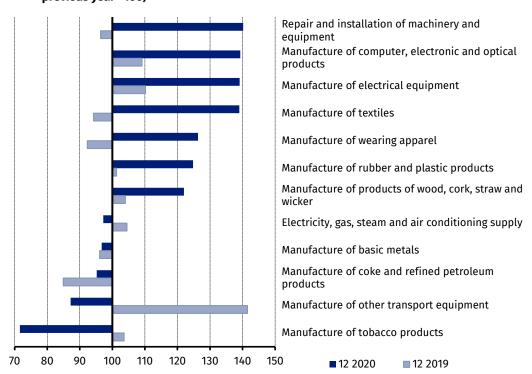
SPECIFICATION	12 2020			01-12 2020 ^{a)}
	11 2020=100	12 2019=100	monthly average of 2015=100	01-12 2019=100
INDUSTRY	95.6	111.2	126.8	99.0
Mining and quarrying	102.5	109.7	93.6	93.0
Manufacturing	94.0	112.8	127.7	99.0
Electricity, gas, steam and air conditioning supply	110.0	97.2	129.0	98.1
Water supply; sewerage waste management and remediation activities	106.8	111.3	141.6	106.9

a) Data including final information on production and prices in November and reported data – in December.

According to the preliminary data, in December 2020, as compared to December 2019, an increase in sold production (in constant prices) was reported in 28 (out of 34) industry divisions, among others, in manufacture of computer, electronic and optical products – by 39.3%, manufacture of electrical equipment – by 39.1%, manufacture of rubber and plastic products – by 24.8%, manufacture of products of wood, cork, straw and wicker – by 22.0%, manufacture of furniture – by 20.4%, manufacture of metal products – by 15.0%, manufacture of paper and paper products – by 14.0%.

A decrease in sold production of industry, as compared to December 2019, was recorded in 6 divisions, among others, in manufacture of other transport equipment – by 12.8%, manufacture of coke and refined petroleum products – by 4.8%, manufacture of basic metals – by 3.3%.

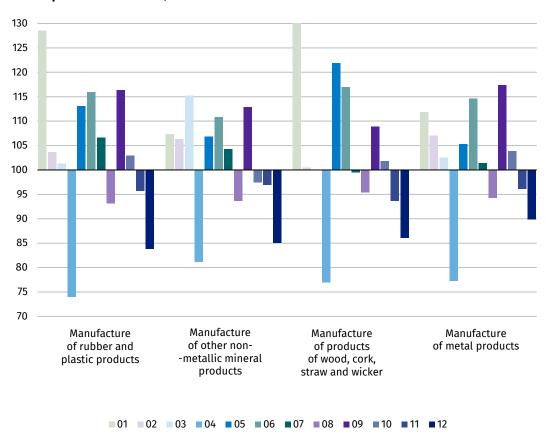
Chart 2. Index numbers of sold production of industry by selected NACE divisions (constant prices; previous year =100)



Share of production value of industry divisions, which saw an increase in comparison to December 2019, stood at 82.3%

As compared to November 2020, a decrease in sold production (in constant prices) in December 2020 was recorded in 20 industry divisions, among others, in manufacture of motor vehicles, trailers and semi-trailers – by 21.7%, manufacture of basic metals – by 19.4%, manufacture of rubber and plastic products – by 16.1%, manufacture of other non-metallic mineral products – by 14.9%, manufacture of products of wood, cork, straw and wicker – by 13.9%, manufacture of metal products – by 10.1%, manufacture of chemicals and chemical products – by 10.0%, manufacture of computer, electronic and optical products – by 8.7%. An increase in sold production of industry, as compared to November 2020, was recorded in 13 divisions, among others, in manufacture of machinery and equipment – by 24.1%, manufacture of other transport equipment – by 15.2%, in electricity, gas, steam and air conditioning supply – by 10.0%.

Chart 3. Index numbers of sold production of industry by selected NACE divisions (constant prices; previous month =100)



In case of quoting Statistics Poland data, please provide information: "Source of data: Statistics Poland", and in case of publishing calculations made on data published by Statistics Poland, please include the following disclaimer: "Own study based on figures from Statistics Poland".

Prepared by:

Enterprises Department Director Katarzyna Walkowska

Office: tel. (+48 22) 608 31 25

Issued by:

The Spokesperson for the President of Statistics Poland

Karolina Banaszek

Mobile: (+48) 695 255 011

Press Office

Office: tel. (+48 22) 608 34 91, 608 38 04

e-mail: obslugaprasowa@stat.gov.pl



www.stat.gov.pl/en/



@StatPoland



@GlownyUrzadStatystyczny

Related information

Statistical Bulletin

Socio-economic situation of the country

Data available in databases

Knowledge Database - Industrial Production

Macroeconomic Data Bank

Macroeconomic indicators

Local Data Bank

Terms used in official statistics

Sold production of industry

Seasonally un-adjusted volume index of sold production of industry

Seasonally adjusted volume index of sold production of industry

Production of capital goods

Production of non-durable consumer goods

Production of durable consumer goods

Production of intermediate goods

Production of goods related to energy