

Prices of agricultural products in April 2021

10.9% an increase in procurement prices of basic agricultural products in comparison with April 2020

1.5

0.7

Procurement prices of basic agricultural products¹ increased in April 2021 in comparison with the previous month (by 0.7%) as well as while compared to the corresponding month of last year (by 10.9%).

6.2

0.7

4.7

0.2 0.3

Chart 1. Changes in procurement prices of basic agricultural products in relation to the previous month % 7

1.4

0.2

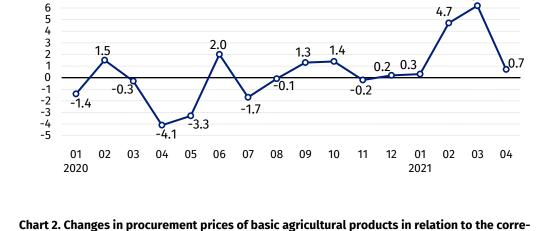
13

2.0

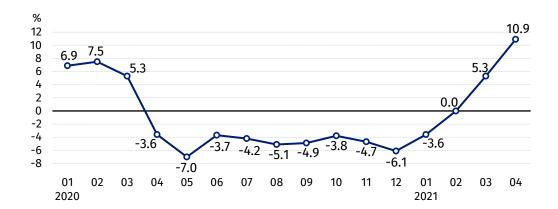
З

41

sponding month of the previous year



-17



In April 2021 the procurement prices of most basic agricultural products were higher than a month ago

Procurement prices of basic agricultural products, except pigs for slaughter, in April 2021 were higher than those recorded in April 2020

Procurement prices

In April 2021 compared to March 2021 the procurement prices of most agricultural products increased, except oats and pigs for slaughter prices.

¹ Wheat, rye, cattle for slaughter, pigs for slaughter, poultry, cows' milk

The prices of most agricultural products were also higher in April 2021 in comparison with the corresponding month of the last year. However, oats, potatoes and pigs for slaughter were cheaper than last year.

SPECIFICATION	Procurement prices			Marketplaces prices ^a		
	04 2021			04 2021		
	in zloty	03 2021=100	04 2020=100	in zloty	03 2021=100	04 2020=100
Cereal grain ² – per 1 dt						
Wheat	94.58	100.4	118.0		•	
Rye	76.40	103.4	129.0			
Barley	83.39	103.8	123.0			
Triticale	84.03	103.8	127.7			
Oat	62.67	99.7	98.0			<u> </u>
Maize	88.44	103.2	123.9			<u> </u>
Potatoes – per 1 dt	73.48	113.8	86.0		•	•
Animals for slaughter – per kg						
Cattle (excluding calves)	7.19	104.6	117.5			
of which young cattle	7.30	105.5	117.2			
Pigs	5.29	98.7	87.0			<u> </u>
Poultry	4.07	101.9	121.9			<u> </u>
Cows' milk – per 1 hl	152.27	100.5	114.6		•	

Table 1. Prices of agricultural products (excluding VAT) in April 2021

a – No data; due to the epidemiological situation (the state of danger of COVID-19 disease), it was not possible to obtain data on prices of agricultural products on marketplaces.

Data on procurement prices were calculated on the basis of information on value and quantity of procurement by legal persons and independent organizational entities without legal personality (without natural persons). Indices of procurement prices were calculated on the basis of absolute data expressed with more precision than In the tables.

Procurement prices of major agricultural products

In April 2021 procurement prices of **wheat** (94.58 PLN per dt) were higher both in relation to the previous month (by 0.4%) and in an annual terms (by 18.0%).

For **Rye** in procurement was paid 76.40 PLN per dt, i.e. by 3.4% more than in March 2021, and also by 29.0% more than in April 2020.

In April 2021 the price of **potatoes** in procurement amounted to on average 73.48 PLN per dt and was by 13.8% higher than in March this year. However, its decrease in an annual terms - by 14.0%, recorded since April 2020, has been kept.

The price of **cattle for slaughter** was at the level of 7.19 PLN per kg and was higher both as related to the previous month and in an annual terms - respectively by 4.6% and by 17.5%.

In April 2021 price of **pigs for slaughter** (5.29 PLN per kg) decreased on a monthly basis by 1.3%, and also on an annual basis (by 13.0%).

Procurement price of **poultry for slaughter** (4.07 PLN per kg) was higher both as related to the previous month (by 1.9%), and to April 2020 (by 21.9%).

In April 2021 152.27 PLN was paid per 1 hl of **cows' milk** in procurement i.e. more in comparison with March 2021 (by 0.5%) as well as compared to the corresponding month of the last year (by 14.6%).

In April 2021, both as related to the previous month and to April 2020, the procurement prices of cereal grain (except oats) as well as of cattle for slaughter, poultry and cows' milk increased

² Procurement prices – excluding sowing seed.



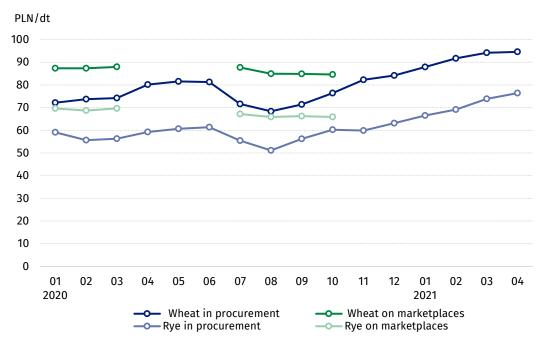
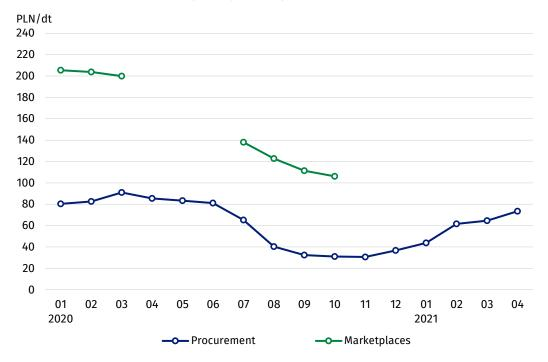


Chart 4. Procurement and marketplaces prices of potatoes



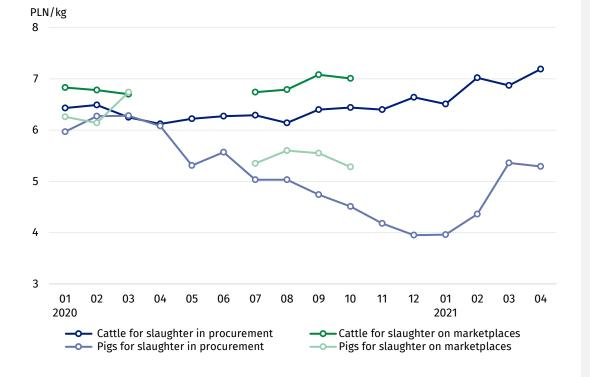
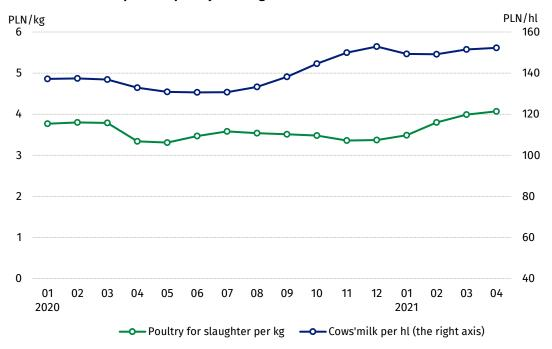


Chart 5. Procurement and marketplaces prices of cattle for slaughter and pigs for slaughter





The differentiation of the level of procurement prices of basic agricultural products in particular voivodships is presented in Table 2. (Excel sheet).

In case of quoting Statistics Poland data, please provide information: "Source of data: Statistics Poland", and in case of publishing calculations made on data published by Statistics Poland, please include the following disclaimer: "Own study based on figures from Statistics Poland". Prepared by: **Trade and Services Department Director Ewa Adach-Stankiewicz** Office: tel. (+48 22) 608 30 67 Issued by: **The Spokesperson for the President Of Statistics Poland Karolina Banaszek** Mobile: (+48) 695 255 011

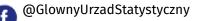
Press Office

Office: tel. (+48 22) 608 34 91. 22 608 38 04

e-mail: <u>obslugaprasowa@stat.gov.pl</u>

🜐 www.stat.gov.pl/en/

🧿 @StatPoland



Related information

<u>Socio-economic situation of the country in 2021</u> <u>Procurement and prices of agricultural products in 2019</u> <u>Prices in the national economy in 2019</u>

Data available in databases

<u>BDL - Prices in agriculture (monthly and annual data)</u> <u>DBW - Prices in agriculture (monthly and annual data)</u>

Terms used in official statistics

Procurement of agricultural products
Procurement prices
Marketplace
Marketplace prices